

# LOOKBOOK '24

## TAKE YOUR GLOSS GAME TO THE NEXT LEVEL

WITH OUR EXCLUSIVE CALURA GLOSS LOOKBOOK.

"At Oligo Professionnel, we pride ourselves on innovation and excellence, and Calura Gloss exemplifies our commitment to delivering top-quality, vibrant hair colour solutions. Dive into our lookbook to explore the rich, glossy shades and the versatile formulas that are sure to inspire your creativity and meet your clients' diverse needs!"

- Tlan Cohen
President, Oligo Professionnel

In the world of hair colour, understanding the nuances of every shade and the science behind each formula can make all the difference. Our comprehensive guide offers over 100 meticulously crafted formulas, ensuring you have the knowledge to achieve flawless results with Calura Gloss every time.

#### WHAT YOU'LL GAIN:

Detailed Formulas, Expert Insights, Testimonials.





**LOOKS & FORMULAS ABOUT GLOSS DISCOVER & LEARN FEATURED ARTISTS** 



## DISCOVER 100+ LOOKS

#### **BLONDES**

Discover the luminous and versatile shades of Calura Gloss Blondes. From soft, natural tones to warm, eye-catching hues, these blondes are designed to illuminate and enhance.

#### **BRUNETTES**

Explore the rich, deep, and luxurious shades of Calura Gloss Brunettes. Perfect for adding depth and dimension, these colours offer a sophisticated, timeless appeal.

#### **REDS**

Unleash the bold and fiery spirit of Calura Gloss Reds. From vibrant, intense reds to subtle, warm tones, these shades are sure to make a statement.

#### **FASHION**

Step into the world of creativity with Calura Gloss Fashion shades. These bold, vibrant colours are perfect for those looking to make a unique and stylish statement.

#### TRENDING NOW

Stay ahead of the curve with the latest shades trending in the world of hair colour. Calura Gloss Trending Now features the most current and in-demand shades for a fresh, modern look.



@CLAUDIAPAGEARTISTECOIFFEUSE



REDS







### LOOKS & FORMULAS

Each look and formula in this lookbook has been thoughtfully created by a diverse group of talented artists to inspire your creativity. Remember, everyone's hair is unique, and results will vary based on your starting point. Enjoy experimenting and finding the perfect shades for you and your clients.

\*Please note that all images in this lookbook are raw and unedited, showcasing the true vibrancy and tones of our hair colours without any enhancements.

ABOUT GLOSS DISCOVER & LEARN LOOKS & FORMULAS FEATURED ARTISTS







## **BLONDES: COOL**

Embrace the icy, elegant tones of Cool Blondes. Perfect for creating a sophisticated, modern look with a touch of frost.



@JADEPOZO

Global: 10ml 10-6/V + 10ml 10-12/10AI

Developer: 7 Vol. Lotion



@HAIRXBRE

Global: 30ml 10-36/10GV + 10ml 10-6/10V

Developer: 7 Vol. Lotion



#### @JADEBEAUTYCO

Zone 1: 15ml 8 Neutral + 15ml 8-36/8GV Zone 2: 30ml 10 Neutral + 15ml Clear Developer: 7 Vol. Lotion for both



@MARISA.ARTISTRYHAIRLOUNGE

Global: 35ml 10-12/10AI + 35ml 10-36/10GV + 10ml Clear





Global: 15ml 9-12/9AI + 15ml 10-12/10AI + 15ml 10 Neutral

Developer: 7 Vol. Lotion



@SAVS\_SCISSORS

Global: 15ml 9-12/9AI + 15ml 10-12/10AI + 15ml 10 Neutral

**ABOUT GLOSS DISCOVER & LEARN LOOKS & FORMULAS FEATURED ARTISTS** 





#### **@HAIRBYABLONDE**

Zone 1: 15ml 9 Neutral + 15ml 9-12/9AI Global: 30ml Clear + 30ml 10-6/10V

Developer: 7 Vol. Lotion



#### @HAIRBYABLONDE

Zone 1: 7 Neutral

Global: 30ml 9-32/9GI + 30ml Neutral Brown

Developer: 7 Vol. Lotion

#### WHAT IS YOUR FAV WAY TO USE CALURA GLOSS?

"My favorite way to use Calura Gloss, is definitely after a lightening service to tone. Because it has the benefits of both alkaline and acidic, I love that it balances my clients pH while also conditioning the hair. That combination leaves them with

#### WHAT IS YOUR FAV CALURA GLOSS SHADE?

"My favorite Calura Gloss is definitely 9–12/9AI with a smidge of 9–3/9G, it creates

#### WHAT IS YOUR FLAVOUR OF THE MONTH FORMULA?

"My flavor of the month formula, although I am a blonde specialist, I do love my brunettes! So it would have to be 7 Neutral + 8-34/8GK + 7-1/7A. It creates a bronze type of brown. Not quite copper, but not too muted either. It's a perfect

- Atalaya Figueroa



**@THECUTTINGROOMSALON306**Global: 45ml 10-12/10AI + 15ml 9-36/9GV
Developer: 7 Vol. Lotion



**@HAIRBYABLONDE**Global: 25ml 9-12/9AI + 5ml 10-36/10GV
Developer: 7 Vol. Lotion



@SAVS\_SCISSORS Global: 45 ml 10-6/10V + 15ml 10-36/10GV Developer: 7 Vol. Lotion





Zone 1: 15ml 7-13/7AG + 15ml 7-1/7A Zone 2: 15ml 10-12/10AI + 15 ml 10-6/10V + 15ml Clear

Developer: 7 Vol. Lotion



#### @HAIRBYMEGANPEREZ

Global: 10-6/10V

**ABOUT GLOSS DISCOVER & LEARN LOOKS & FORMULAS FEATURED ARTISTS** 





@ALI\_THEARTIST

@JADEBEAUTYCO

## **BLONDES: BEIGE**

Discover the understated beauty of Beige Blondes. These shades offer a soft, natural elegance that complement any style.



#### @ITSMRJLADNER

Zone 1: 30ml 6 Intense Neutral

Global: 10ml 10 Neutral + 10ml 9-6/9V + 5ml 9-3/9G

Developer: 7 Vol. Lotion



#### @ITSMRJLADNER

Zone 1: 20ml 7 Neutral + 10ml 7-12/7AI Global: 20ml 10-36/10GV + 10ml 10 Neutral

Developer: 7 Vol. Lotion



#### @ITSMRJLADNER

Zone 1: 30ml 8 Neutral Brown + 5ml 8-36/8GV Global: 15ml 10-36/10GV + 15ml 10 Neutral

Developer: 7 Vol. Lotion



#### @JUAHNN

Zone 1: 10ml 7-1/7A + 20ml 7 Neutral

Zone 2: 15ml 10-12/AI + 15ml 10-36/GV + 15ml 10-6/10V Devloper: Zone 1 - 7 Vol. Cream & Zone 2 - 7 Vol. Lotion





Zone 1: 15ml 9 neutral + 15ml 9-12/9AI Global: 30ml Clear + 30ml 10-6/10V

Developer: 7 Vol. Lotion



#### @ALI\_THEARTIST

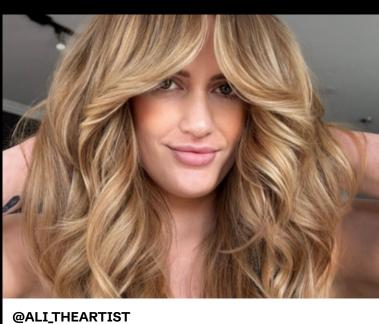
Zone 1: 6 Neutral + 7-12/7AI

Zone 2: Face frame 30ml 10 Neutral Brown + 3ml 8-4/8K

ABOUT GLOSS DISCOVER & LEARN LOOKS & FORMULAS FEATURED ARTISTS







## **BLONDES: WARM**


Experience the inviting warmth of Warm Blondes. These shades will bring a sunny, golden glow to your guests' hair.



@REBECCATAYLORHAIR

Global: 30ml 9-36/9GV + 30ml 8-32/8GI

Developer: 7 Vol. Lotion



#### @ITSMRJLADNER

Zone 1: 20ml 8 Neutral Brown + 10ml 7-3/7G Global: 20ml 10 Neutral + 10ml 10-6/10V + 5ml 9-3/9G Developer: 7 Vol. Cream new growth, 7 Vol. Lotion ends



#### @ITSMRJLADNER

Zone 1: 30ml 8-34/8GK + 10ml 7 Neutral Brown

Global: 20ml 9-3/9G + 10ml 9 Neutral



@PIGMENTHAIRCO

Global: 20ml 10 Neutral Brown + 10ml 10-36/10GV + 10ml clear Developer: 7 Vol. Lotion



@LUXBLONDESBYMARISSA\_

Global: 30ml 8-32/8GI + 30ml 9-66/9VV

Developer: 7 Vol. Lotion



#### @JWHAIRSTUDIO\_

Global: 23ml 9 Neutral Brown + 6ml 8-34/8GK

Developer: 7 Vol. Lotion



**@ELEVATEDBEAUTIESS** 

Global: 25ml 10-6/10V + 5ml 10 Neutral + 10ml 10-36/10GV

**ABOUT GLOSS DISCOVER & LEARN LOOKS & FORMULAS FEATURED ARTISTS** 



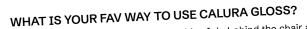


#### @ITSMRJLADNER

Zone 1: 4 Intense Neutral

Global: 20ml 8-13/8AG + 10ml 7-12/7AI

Developer: 7 Vol. Lotion



"Calura Gloss is my co-pilot in everything I do behind the chair as a colourist. It's a extension of my hand for all my guests, from customizing my formulation for tonal expression, low lighting or maximizing hydration with a stand alone treatment, Calura Gloss is there every step of the way."

#### WHAT IS YOUR FAV CALURA GLOSS SHADE?

"My go to formula for a reflective beige is 8-34/8GK + 8-36/8GV."

#### WHAT IS YOUR FLAVOUR OF THE MONTH FORMULA?

"My flavor of the month formula is crème brûlée 20ml 10 Neutral Brown + 10ml 9-3/9G + 2ml 0-33/0GG.""





#### @ITSMRJLADNER

Zone 1: 20ml 8 Neutral Brown + 10ml 7-3/7G Global: 20ml 10 Neutral + 10ml 10-6/10V

+ 5ml 9-3/9G

Developer: 7 Vol. Lotion for both



#### @JADEBEAUTYCO

Zone 1: 7 Neutral

Global: 30ml 9-32/9GI + 30ml 10 Neutral Brown

Developer: 7 Vol. Lotion



#### @ALI\_THEARTIST

Zone 1: 15ml 6 Neutral + 15ml 8-12/8AI

Global: 25ml 10 Neutral Brown + 25ml 10 Neutral + 5ml 0-16/0AV

Developer: 7 Vol. Lotion for both



#### @COLORME.KASSIDY

Zone 1: 15ml 4 Neutral Brown + 15ml 6-32/GI

Zone 2: 30ml 8 Neutral Brown + 7ml 9-32/9GI + 7ml 9-3/9G

Zone 3: 10 Neutral Brown + 7ml 9-32/GI + 7ml 9-3/G Developer: 13 Vol. new growth, 7 Vol. Lotion ends








**BLONDES: SANDY** 

Get the effortless, beachy vibe with Sandy Blondes. These shades are perfect for a relaxed, sun-kissed appearance.



#### @HAIRBYKINGDOM

Zone 1: 7ml 7-13/7AG + 5ml 7 Neutral + 2ml 7 Neutral Brown + 2g 9-6/9V

Global: 10ml 9-12/9AI + 7ml 9-3/9G 10ml 9-6/9V + 3ml 9-36/9GV

Developer: 7 Vol. Cream



#### @HAILEYRAWNXHAIRSTYLIST

Zone 1: 15ml 8 Neutral + 15ml 8-12/8AI

Global: 15ml 10 Neutral + 15ml 10-36/10GV + 15ml 9-12/9AI

Developer: 7 Vol. Lotion



#### @JADEBEAUTYCO

Zone 1: 3 Neutral Brown

Zone 2: 7-13/7AG

Money Piece: 30ml 8-36/8GV + 30ml 9-12/9AI

Developer: 7 Vol. Lotion



#### @BACKWOODSBEAUTY2022

Global: 45ml 9-12/9AI + 15ml 9-36/9GV



#### @MOYO\_IJOMA

Global: 15ml 9-11/9AA + 15ml 10-6/10V + 3ml 9-36/9GV

Lowlight: 18ml 7-13/AG + 12ml 8 Neutral

Developer: 7 Vol. Lotion



#### @JC\_HAIROLOGIST

Global: 10ml 8 Neutral + 20ml 9-12/9AI

Developer: 7 Vol. Lotion



#### @AJROOSMABEAUTY

Zone 1: 8ml 7 Neutral + 2ml 6-1/6A Global: 25ml 8 Neutral + 10ml 9 Neutral



#### **@ELEVATEDBEAUTIESS**

Zone 1: 20ml 6-34/6GK + 20ml 5 Neutral Global: 20ml 8-34/8GK + 10ml 9-32/9GI

Developer: 7 Vol. Lotion



#### @THEUNORTHODOXSTYLIST

Zone 1: 5ml 6 Neutral + 5ml 6-1/6A

Zone 2: 10ml 10 Neutral + 10ml 10-36/10GV + 10ml 10-12/10AI

Developer: 7 Vol. Cream



#### @ALYSSANICOLETT

Global: 30ml 9-3/9G + 15ml 0-33/0GG + 5ml 9-36/9GV





#### @REBECCATAYLORHAIR

Global: 35ml 8-4/8K + 10ml 7-5/7R + 5ml 0-44/0KK

+ 5ml 0-55/0RR

Lowlight: 7-318/7GAB + 8-36/8GV

Developer: 7 Vol. Lotion



#### @REBECCATAYLORHAIR

Zone 1: 30ml 10-36/10GV + 15ml 8-12/8AI Money piece: Same formula, done last

Developer: 7 Vol. Lotion

#### WHAT IS YOUR FAV WAY TO USE CALURA GLOSS?

"Blonde toning, lowlights and creative hues using the mixers"

#### WHAT IS YOUR FAV CALURA GLOSS SHADE?

"9-31/9GI, 8-43/8KG, 10-6/10V"

#### WHAT IS YOUR FLAVOUR OF THE MONTH FORMULA?

"Metallic pink! 30ml 10-6/10V + 2ml 0-55/0RR + 1ml 0-66/0VV + 1ml 0-44/0KK"

- Rebecca Taylor





Zone 1: 30ml 10-36/10GV + 15ml 8-12/8AI Money piece: Same formula, done last

Developer: 7 Vol. Lotion



@REBECCATAYLORHAIR

Global: 30ml 10 Neutral + 15ml 8-13/8AG + 10ml 7-6/7V

**ABOUT GLOSS DISCOVER & LEARN LOOKS & FORMULAS FEATURED ARTISTS** 





**@KWHAIR** 



## **BLONDES: PLATINUM**

Shine bright with the striking, high impact look of Platinum Blondes. This bold shade is sure to turn heads.



@TIMTRIMSHAIR

Global: 30ml 10-12/10AI + 1ml 7-5/7R

Developer: 7 Vol. Lotion



#### @HAIRBYKINGDOM

Zone 1: 7ml 8-13/8AG + 5ml 8 Neutral + 2ml 9-6/9V Global: 10ml 9-12/9AI + 2ml 9-3/9G + 3ml 9-36/9GV

Developer: 7 Vol. Lotion for both



#### @LUXBLONDESBYMARISSA\_

Global: 15ml 10-12/10AI + 7ml Clear

Developer: 7 Vol. Lotion



@MARINA.HAIRSTYLIST

Global: 9-12/9AI





**@BRIDESBRAIDSANDBALAYAGE** Global: 20ml 10-36/10GV + 10ml 9-32/9GI

Developer: 7 Vol. Lotion

@TIMTRIMSHAIR

Global: 10ml 10 Neutral + 20ml 10-6/10V





@GCANDCO\_



@THEUNORTHODOXSTYLIST

**BRUNETTES: COOL** 

Dive into the rich, cool depths of Cool Brunettes. These shades offer a sleek, polished look with a hint of mystery.



#### @AAASHLEEE

Zone 1: 20ml 4 Neutral + 10ml 3 Neutral

Global: 8-32/8GI

Developer: Zone 1 - 7 Vol. Cream & Global 7 Vol. Lotion



#### @AAASHLEEE

Zone 1: 5 Intense Neutral

Global: 20ml 7 Neutral Brown + 10ml 7-32/7GI

Developer: 7 Vol. Lotion



#### @THEUNORTHODOXSTYLIST

Global: 15ml 8-3/8G + 15ml 8-1/8A + 15ml 8-36/8GV

Lowlight: 20ml 7 Neutral + 20ml 8-36/GV


Developer: 7 Vol. Cream



@GCANDCO\_

Global: 20ml 5 Neutral + 10ml 6 Neutral Brown

**ABOUT GLOSS DISCOVER & LEARN LOOKS & FORMULAS FEATURED ARTISTS** 





#### @THEUNORTHODOXSTYLIST

Global: 15ml 8-3/8G + 15ml 8-1/8A + 15ml 8-36/8GV Lowlight: 20ml 7 Neutral + 20ml 8-36/GV

Developer: 7 Vol. Cream



#### @THEUNORTHODOXSTYLIST

Zone 1: 7ml 6 Neutral + 7ml 6-1/6A Global: 7ml 8 Neutral Brown + 15ml 9 Neutral Brown + 15ml 9-32/9GI

Developer: 7 Vol. Lotion for both

#### WHAT IS YOUR FAV WAY TO USE CALURA GLOSS?

"My fav way to use Calura Gloss is by toning my clients to the perfect shade while ensuring their result with incredible shine and longevity."

#### WHAT IS YOUR FAV CALURA GLOSS SHADE?

"The 13/AG series"

#### WHAT IS YOUR FLAVOUR OF THE MONTH FORMULA?

"15ml 9-32/9GI+ 15ml 9-36/9GV+ 8ml 8-34/8GK for the perfect Beige"

- Allison Moncheck

ABOUT GLOSS DISCOVER & LEARN LOOKS & FORMULAS FEATURED ARTISTS





**@THENEWENGLANDSTYLIST** 



@COLOREDBYKARLA

## **BRUNETTES: WARM**

Enjoy the inviting, rich tones of Warm Brunettes. Perfect for adding depth and dimension with a touch of warmth.





Zone 1: 15ml 4 Intense Neutral + 15ml 3 Neutral Brown Zone 2: 15ml 6-34/6GK + 15ml 6-32/6GI + 15ml 6-13/6AG Developer: Zone 1 - 7 Vol. Cream & Zone 2 - 7 Vol. Lotion



**@THENEWENGLANDSTYLIST** 


Global: 15ml 8 Neutral + 20ml 8-36/8GV



@AAASHLEEE

Global: 30ml 5 Neutral Brown + 7ml 6-34/6GK + 2ml 3-5/3R

Developer: 7 Vol. Lotion



@CHAEL\_00

Zone 1: 15ml 5 Neutral Brown + 15ml 5-3/5G

Zone 2 & 3: 5ml 9 Neutral Brown + 5ml 9-3/9G + 5ml 9-36/9GV

+ 5ml 7 Neutral Brown

Developer: 7 Vol. Lotion



**@SHERRYLYNNSHEARS** 

Global: 20ml 7 Neutral + 15ml 7-12/7AI

Developer: 7 Vol. Lotion



@COLOREDBYKARLA

Global: 8-13/8AG

**LOOKS & FORMULAS ABOUT GLOSS DISCOVER & LEARN FEATURED ARTISTS** 



# @juahnn

#### @JUAHNN

Zone 1: 10ml 7-1/7A + 20ml 7Neutral

Zone 2: 15ml 10-12/AI + 15ml 10-36/GV + 15ml 10-6/10V Devloper: Zone 1 - 7 Vol. Cream & Zone 2 - 7 Vol. Lotion

#### WHAT IS YOUR FAV WAY TO USE CALURA GLOSS?

"My favorite way to use CALURA GLOSS is after a foiling session. For root shadows, I mix the formula with 7 VOL CREAM DEVELOPER. Its thicker consistency ensures it stays at the roots without bleeding into the rest of the hair. For mid-lengths to ends, I blend CALURA GLOSS with 7 Vol. Lotion DEVELOPER, as its consistency glides smoothly through the hair. I'm absolutely obsessed with this method!"

#### WHAT IS YOUR FAV CALURA GLOSS SHADE?

"My go-to CALURA GLOSS series is 34/GK. Its versatility allows me to mix it with any other shade, creating magic every time. On its own, it's stunning, making it perfect for both blonde and brunette transformations."

#### WHAT IS YOUR FLAVOUR OF THE MONTH FORMULA?

"30ml 8-34/8GK + 30ml 8N + 7 vol: This blend beautifully balances yellow and orange tones, resulting in a gorgeous caramel dark blonde."






#### @JUAHNN

Zone 1: 15ml 4 Intense Neutral + 15ml 3 Neutral Brown Zone 2: 15ml 6-34/6GK + 15ml 6-32/6GI

+ 15ml 6-13/6AG

Developer: Zone 1 - 7 Vol. Cream & Zone 2 - 7 Vol. Lotion



#### @AAASHLEEE

Global: 8 Neutral Brown Lowlight: 5 Neutral Developer: 7 Vol. Lotion



#### @STYLES\_BY\_SIERRAC

Zone 1: 4 Neutral Brown

Zone 2: 15ml 6-1/6A + 15ml 7-12/7AI

Developer: 7 Vol. Lotion



#### @AAASHLEEE

Zone 1: 20ml 6 Neutral Brown + 10ml 7 Neutral Brown

Global: 10ml 7-3/7G + 20ml 8-34/8GK

Lowlight: 15ml 7-3/7G + 15ml 7 Neutral Brown

Devloper: Zone 1 + Lowlights 7 Vol. Cream, Global 7 Vol. Lotion





# **BRUNETTES: MUSHROOMS**

Discover the earthy, neutral tones of Mushroom Brunettes. These shades provide a modern, subtle twist on classic brown.



### @THEUNORTHODOXSTYLIST

Zone 1: 7ml 6 Neutral + 7ml 6-1/6A Global: 7ml 8 Neutral Brown + 15ml 9 Neutral Brown + 15ml 9-32/9GI Developer: 7 Vol. Lotion for both



### @NICEHAIRBYRO

Zone 1: 6 Neutral

Global: 20ml 7 Neutral Brown + 10ml 7-3/7G

Developer: 7 Vol. Lotion



### @ITSMRJLADNER

Zone 1: 30ml 6-13/6AG + 10ml 5 Neutral Brown Global: 20ml 8-13/8AG + 10ml 5 Neutral Brown





@JADEBEAUTYCO



@SIMONSAYSHAIR

# BRUNETTES: BRONDES

Blend the best of both worlds with Brondes. This versatile trend combines the depth of brunettes with the brightness of blondes.



### @ALI\_THEARTIST

Zone 1: 15ml 6 Neutral + 15 ml 6-1/6A

Global:15ml 10 Neutral +10ml 9-36/9GV + 10ml 9-12/9AI

Developer: 7 Vol. lotion



### @SIMONSSAYSHAIR

Zone 1: 20ml 5 Neutral + 10ml 5-1/5A 13vol

Global: 10ml 8 Neutral Brown + 10ml 9 Neutral Brown +

7ml 8-13/AG + 3ml 8-32/GI Developer: 7 Vol. Lotion, 13 Vol. in Zone 1



### @ALI\_THEARTIST

Zone 1: 20ml 5 Neutral + 10ml 6-13/6AG Global: 25ml 9 Neutral + 5ml 9-12/9AI



**@HAIRBYMEGANPEREZ**Global: 15ml 8 Neutral + 15ml 9 Neutral
Developer: 7 Vol. Lotion



**@ITSMRJLADNER**Zone 1: 4 Intense Neutral
Global: 20ml 8-13/8AG + 10ml 7-12/7AI
Developer: 7 Vol. Lotion



**@JUAHNN**Global: 20ml 10 Neutral + 1 g 0-44/0KK
Developer: 7 Vol. Lotion



**@ITSMRJLADNER**Zone 1: 20ml 5 neutral
Zone 2: 10ml 9 Neutral + 10ml 9-3/9G +10ml 9-6/9V
Developer: 7 Vol. Lotion



### @ITSMRJLADNER

Zone 1: 20ml 6-31/6AG + 10ml 4 Neutral Global: 20ml 8-13/8AG + 10ml 7 Neutral brown

Developer: 7 Vol. Lotion



### @ALI\_THEARTIST

Zone 1: 15ml 6 Neutral + 15ml 6-1/6A

Global: 25ml 10 Neutral + 25ml 9-36/9GV + 5ml 0-16/0AV

Developer: 7 Vol. Lotion



### @JADEBEAUTYCO

Zone 1: 6-13/6AG

Global: 30ml 9-36/9GV + 30ml 8-36/8GV







**REDS: TRUE REDS** 

Make a bold statement with the vibrant, passionate tones of Reds. Perfect for those who want to stand out.



@JILLDOESMYHAIR

Global: 28ml 6-5/6R + 2ml 0-55/0RR

Developer: 7 Vol. Lotion



@PUREANDHEALTHYHAIRSALON

Global: 7-5/7R + 0-55/0RR Developer: 7 Vol. Lotion



@GLAMOUR\_BY\_SKY

Global: 20ml 7-5/7R + 10ml 6-5/6R + 10ml 0-55/0RR

Developer: 7 Vol. Lotion



@DESIGNED\_BYDAKODA

Global: 45ml 6-5/6R + 10ml 3-5/3R + 1ml 0-55/0RR

**ABOUT GLOSS LOOKS & FORMULAS DISCOVER & LEARN FEATURED ARTISTS** 





#### @MISAELAPONTEHAIR

Global: 30ml 8-45/8KR + 15ml 0-33/0GG

Developer: 7 Vol. Cream

### WHAT IS YOUR FAV WAY TO USE CALURA GLOSS?

"The Calura Gloss Neutral Brown series is my go-to for lowlights and as a filler for color-back on pale Blondes."

### WHAT IS YOUR FAV CALURA GLOSS SHADE?

"Calura Gloss 10-12/10AI & 10-36/10GV in equal parts is my go-to Toner for yellow control, while creating a cool Taupe-Beige. Calura Gloss 13 Volume developer is used when hair is overly porous."

### WHAT IS YOUR FLAVOUR OF THE MONTH FORMULA?

"I have 2 current faves! For my Brunettes; Calura Gloss 30ml 6 Neutral Brown + 2ml 0-55/0RR + 3ml 0-66/0VV with equal parts Calura Gloss 7 Volume - Creates a fabulous Bordeaux finish. For my Copper clients; Calura Gloss 15ml 0-33/0GG & 30ml Clear with equal parts Calura Gloss 7 Volume - for a sunlit Copper surface - Misael Aponte overlay."



### @MISAELAPONTEHAIR

Global: 40ml 7-5/7R + 15ml 0-55/0RR

+ 5ml 0-66/0VV Developer: 13 Vol.



**@PUREANDHEALTHYHAIRSALON** Global: 25ml 7-5/7R + 5ml 7-3/7G

Developer: 7 Vol. Lotion



@REBECCATAYLORHAIR

Global: 45ml 6-5/6R + 10ml 0-55/0RR

Developer: 7 Vol. Lotion



@MISAELAPONTEART

Global: 40ml 7-5/7R + 15ml 0-55/0RR + 5ml 0-66/0VV

Developer: 7 Vol. Cream



@JC\_HAIROLOGIST

Global: 60ml 7-45/7KR + 30ml 6-5/6R






@CLAUDIAPAGEARTISTECOIFFEUSE



@CLAUDIAPAGEARTISTECOIFFURE

## **REDS: BOLD COPPERS**

Turn up the heat with Bold Coppers. These intense, fiery shades are sure to make a lasting impression.



### @REBECCATAYLORHAIR

Global: 35ml 8-4/8K + 10ml 7-5/7R + 5ml 0-44/0KK + 5ml 0-55/0RR Developer: 7 Vol. Lotion



### @CLAUDIAPAGEARTISTECOIFFEUSE

Global: 15ml 7-4/7K + 5ml 8-34/8GK + 10ml 0-44/0KK + 5ml 9-46/9KV

Developer: 7 Vol. Lotion



### @CLAUDIAPAGEARTISTECOIFFEUSE

Global: Global: 15ml 8-43/8KG + 10ml 7-4/7K + 5ml 0-44/0KKDeveloper: 7 Vol. Lotion



@TMELONG

Global: 7-4/1K + 7-5/7R + 0-44/0KK





### @HAIRBYMEGANPEREZ

Global: 15ml 6-43/6KG + 25ml 8-43/8KG

Developer: 7 Vol. Lotion

### WHAT IS YOUR FAV WAY TO USE CALURA GLOSS?

"I love using Calura Gloss for toning after blonding or to refresh lived in looks."

### WHAT IS YOUR FAV CALURA GLOSS SHADE?

"My go to is always the GV series."

### WHAT IS YOUR FLAVOUR OF THE MONTH FORMULA?

"9-3/9G + 9 Neutral Brown combo for a buttery warm blonde."

- Megan Peren



### @HAIRBYMEGANPEREZ

Global: 15ml 9-6/9V + 25ml 10-36/10GV





@HAIRBYMEGANPEREZ

@CLAUDIAPAGEARTISTECOIFFEUSE

## **REDS: RICH COPPER**

Enjoy the luxurious, deep tones of Rich Coppers. These shades add a sophisticated, elegant touch to your look.



**RED/COPPER** Global: 6-43/6KG + 8-43/8KG

Developer: 7 Vol. Lotion





### @CLAUDIAPAGEARTISTECOIFFEUSE

Zone 1: 20ml 7-4/7K + 10ml 8-4/8K + 2g 0-55/0RR Global: 30ml 7-45/7KR + 15ml 7-44/7KK 20vol

Developer: 7 Vol. Lotion



@CLAUDIAPAGEARTISTECOIFFEUSE

Global: 25ml 7-4/7K + 15ml 8-34/8GK + 5ml Clear + 5ml

0-33/0GG + 2ml 0-44/0KK Developer: 7 Vol. Lotion





Global: 12ml 9-3/9G +12ml 8-4/8K + 5ml 10 Neutral Brown + 10ml Clear + 10ml 8-34/8GK

Developer: 7 Vol. Lotion




@JILLDOESMYHAIR

Global: 29ml 6-5/6R + 1ml 0-55/0RR







## **REDS: NATURAL COPPERS**

Embrace the subtle, warm beauty of Natural Coppers. Perfect for a more understated, natural appearance.



@ALI\_THEARTIST

@ALI\_THEARTIST

Zone 1: Face frame 10 Neutral Brown Global: 40ml 10 neutral + 10ml 8-34/8GK

Developer: 7 Vol. Lotion



@DROPDYEDGORGEOUS

Global: 9-3/9G

Developer: 7 Vol. Lotion



#### @JESSPURMALDESIGNS

Zone 1: 30ml 8-34/8GK + 30ml 7-4/7K

Global: 100ml 9-3/9G + 10ml 0-44/0KK + 10ml 0-33/0GG







# REDS: ROSE GOLD/STRAWBERRY BLONDE

@ALI\_THEARTIST

Add a touch of whimsy with Rose Gold and Strawberry Blonde. These playful, warm shades are perfect for a unique, trendy look.

@ALI\_THEARTIST



### @CLAUDIAPAGEARTISTECOIFFEUSE

Zone 1: 15ml 7 Neutral + 10ml 9 Neutral + 2ml 8-36/GV

+ 1ml 0-55/RR

Global: 10 ml 9-3/9G + 1ml 0-44/0KK + 10ml 9-36/9GV +

2ml 0-55/0RR Developer: 7 Vol. Lotion



#### @AAASHLEEE

Global: 20ml 8-43/8KG + 20ml 8-3/8G

Developer: 7 Vol. Lotion



### @CLAUDIAPAGEARTISTECOIFFEUSE

Global: 12ml 9-3/9G +12ml 8-4/8K + 5ml 10 Neutral Brown

+ 10ml Clear + 10ml 8-34/8GK

Developer: 7 Vol. Lotion



@REBECCATAYLORHAIR

Global: 35ml 8-4/8K + 10ml 7-5/7R + 5ml 0-44/0KK

+ 5ml 0-55/0RR Developer: 7 Vol. Lotion





#### @CLAUDIAPAGEARTISTECOIFFEUSE

Global: 15ml 8-43/8KG + 10ml 7-4/7K + 5ml 0-44/0KK

Developer: 7 Vol. Lotion



### @CLAUDIAPAGEARTISTECOIFFEUSE

Zone 1: Calura Permanent Shine

Global: 12ml 9-3/9G +12ml 8-4/8K + 5ml 10 Neutral Brown +

10ml Clear + 10ml 8-34/8GK

Developer: 7 Vol. Lotion

### WHAT IS YOUR FAV WAY TO USE CALURA GLOSS?

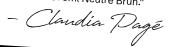
"J'adore utiliser Calura gloss pour rafraîchir les longueurs, en particulier mes clientes cuivrés et pour nuancer les blonds !"

### WHAT IS YOUR FAV CALURA GLOSS SHADE?

"J'adore la série des NB pour les mèches tons sur ton, les caramels et aussi pour les blondes. Ils sont très polyvalents pour plusieurs niveaux."

### WHAT IS YOUR FLAVOUR OF THE MONTH FORMULA?

"Pour un effet blond vénitien un mélange de 9-3/9G + 8-43/8KG + 9 Neutre Brun en mélange exemple 10ml 9-3/9G + 10 ml 8-43/8KG et 5ml Neutre Brun."







Global: 20ml 8-4/K + 20ml 8-43/KG

Developer: 7 Vol. Lotion



### @ALI\_THEARTIST

Zone 1: 20ml 7 Neutral + 20ml 6-34/6GK

Zone 2: Faceframe 30ml 10 Neutral Brown + 10ml 8-34/8GK

Global: 10ml 9 Neutral + 20ml 8-34/8GK





@COLOUR.JADE



**@KERRKREATIVE** 

## **FASHION**

@REBECCATAYLORHAIR

Step into a world of creativity and bold expression with Fashion shades. These vibrant, unconventional hues are perfect for making a unique, stylish statement.



### @JESSPURMALDESIGNS

Global: 20ml 10-12/10AI + 1ml 0-66/0VV + 40ml clear

Developer: 7 Vol. Lotion



### @REBECCATAYLORHAIR

Zone 1: 10-6/10V

Zone 3: Copper 20ml 0-44/0KK + 20ml 10 Neutral

Developer: 7 Vol. Lotion Zone 1, 2 and 3



### **@KERRKREATIVE**

Global: 40ml 9-36/9GV + 5ml 7-5/7R + 2ml 0-55/0RR

Developer: 7 Vol. Lotion



### **@KERRKREATIVE**

Zone 1: 10ml 5-6/5V + 10ml 8-11/8AA + 5ml 0-11/0AA + 10ml clear Zone 2: 10ml 5-6/5V + 10ml 8-11/8AA + 5ml 0-11/0AA + 20g Clear

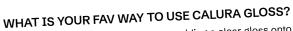
Global: 7-6/7V + 9-66/9VV + 1ml 5-6/5V + 1ml 9 Neutral



### @JESSPURMALDESIGNS

Global: 20ml 10-12/10AI + 1ml 0-66/0VV + 40ml clear

Developer: 7 Vol. Lotion



"Outside of balancing blondes I love adding a clear gloss onto a haircut or blow dry appointment for added shine and hydration!"

### WHAT IS YOUR FAV CALURA GLOSS SHADE?

"10-36/10GV"

### WHAT IS YOUR FLAVOUR OF THE MONTH FORMULA?

"Fav formula has to be  $3/4\,10\text{-}6/10\text{V}$  +  $1/4\,10\text{-}36/10\text{GV}$  for bright summer blonds!"







### @JESSPURMALDESIGNS

Zone 1: 30ml 8-34/8GK + 30ml 7-4/7K Global: 100ml 9-3/9G + 10ml 0-44/0KK

+ 10ml 0-33/0GG Developer: 7 Vol. Lotion



@ITSMRJLADNER Global: (Front Panel) 30ml 8-51/8RA Back Panel) 8-46/8KV

Developer: 7 Vol. Lotion



Zone 1: 10ml 7 Neutral + 20ml 7-1/7A

Global: 5ml 7-6/7V + 20ml 9-66/9VV + 1ml 5-6/5V

+ 1ml 9 Neutral Developer: 7 Vol. Lotion







@JC\_HAIROLOGIST

TRENDING: OLD MONEY


Capture the timeless elegance and sophistication of Old Money. These classic, refined shades exude luxury and grace.



### @THEUNORTHODOXSTYLIST

Global: 15ml 9-32/9GI + 15ml 10 Neutral

Developer: 7 Vol. Lotion



### @LUXBLONDESBYMARISSA\_

Global: 20ml 9-6/9V + 10ml 9 Neutral + 10ml 9-36/9GV Lowlight: 10ml 6-32/6GI + 5ml 6-34/6GK + 15ml 7 Neutral

Developer: 7 Vol. Lotion



### @WILDHIVEHAIR

Zone 1: 20ml 8 Neutral + 20ml 8 Neutral Brown + 10ml 8-13/8AG

+ 10ml 7-13/9AG

Global: 9-32/9GI





#### @JADEBEAUTYCO

Zone 1: 15ml 9 Neutral + 15ml 9-12/9AI Global: 30ml Clear + 30ml 10-6/10V

Developer: 7 Vol. Lotion



### @JADEBEAUTYCO

Zone 1: 7 Neutral

Global: 30ml 9-32/9GI + 30ml 10Neutral Brown

Developer: 7 Vol. Lotion

### WHAT IS YOUR FAV WAY TO USE CALURA GLOSS?

"I absolutely love using Calura Gloss to drop dimension back into my blondes who have gotten too solid. It is pigmented enough to give dimension but sheer enough

### WHAT IS YOUR FAV CALURA GLOSS SHADE?

"I find myself always reaching for the 9-32/9GI because it's the perfect balance of warm and cool."

### WHAT IS YOUR FLAVOUR OF THE MONTH FORMULA?

"Butter Pecan 10 Neutral Brown + 9-32/9GI"

- Morgan Thomas





Zone 1: 20ml 6 Neutral + 10ml 7-12/7AI Zone 2: Face frame 30ml 10 Neutral Brown + 3ml 8-4/8K

Developer: 7 Vol. Lotion



@JC\_HAIROLOGIST

Global: 40ml 10-36/10GV + 10ml clear



@HAIRBYMEGANPEREZ

Global: 20ml 8-34/8GK + 10ml 9 Neutral

Developer: 7 Vol. Lotion



### @NICEHAIRBYRO

Zone 1: 15ml 5 Neutral + 15ml 6 Neutral + 15ml 7-66/7VV Global: 15ml 9-32/9GI + 15ml 9 Neutral + 15ml 9-6/9V

Developer: 7 Vol. Lotion



#### @HAIRBYMEGANPEREZ

Global: 15ml 9-6/9V + 25ml 10-36/10GV





@CLAUDIAPAGEARTISTECOIFFEUSE

# TRENDING: EXPENSIVE BRUNETTES

Elevate your look with the rich, opulent tones of Expensive Brunettes. These shades are designed to add depth and a high-end, polished finish.



@EMMANUELLSTYLEZ

Global: 15ml 8 Neutral brown + 15ml 8-32/8GI + 15ml 8-34/8GK

Developer: 7 Vol. Lotion



@CLAUDIAPAGEARTISTECOIFFEUSE

Global: 20ml 7 Neutral Brown + 10ml 7-3/7G + 10ml 8-34/8GK

Developer: 7 Vol. Cream



@JADEPOZO 10ml 10-6/10V + 10ml 10-12/10AI



@THECUTTINGROOMSALON306 15ml 10-12/10AI + 30ml 9-36/9GV



@KICKCASSHAIR 30ml 10-36/10GV + 15ml 10-6/10V + 10ml 10 Neutral



@CLAUDIAPAGEARTISTECOIFFEUSE 15ml 7 Neutral + 15ml 8-1/8A



@HAIRBYMEGANPEREZ 6 Neutral Brown



@HAIRBYMEGANPEREZ 20ml 8 Neutral + 20ml 9 Neutral



@HAIRBYMEGANPEREZ 30ml 7 Neutral + 10ml 7-5/7R + 10ml 7-66/7VV



@HAIRBYMEGANPEREZ 30ml 8-34/8GK + 10ml Clear



@HAIRBYMEGANPEREZ































# FEATURED ARTISTS GLOSSARY



JLADNER @ITSMRJLADNER



REBECCA TAYLOR
@REBECCATAYLORHAIR



MISAEL APONTE @MISAELAPONTEART



MORGAN THOMAS @JADEBEAUTYCO



JUAN TORRES @JUAHNN



**MEGAN PEREZ**@HAIRBYMEGANPEREZ



CLAUDIA PAGÉ

@CLAUDIAPAGEARTISTECOIFFEUSE



**JESSICA PURMAL**@JESSPURMALDESIGNS



**ATALAYA FIGUEROA**@HAIRBYABLONDE



ALLISON MONCHECK
@THEUNORTHODOXSTYLIST

## **TESTIMONIALS**

## **ASHLEY THOMAS**

SIX TEN SALON, OWNER.

WIND GAP, PA, USA

"I love oligo gloss because it is so versatile. As a salon owner, I love being able to have a gloss option that can be used for multiple purposes. Because it is acidic with an alkaline buffer, we have the ability to get a sheer glaze effect and a gloss that can pack a punch with less transparency. The high shine is gives the hair is unmatched. We also love the range of colors it's offered in.

We chose it because we already were using Calura color, Funkhue and the lightening system. When they launched the gloss we knew we absolutely wanted to use it to compliment their already stellar color line. Everything with oligo is always works so well and has incredible quality."

\* Six Ten Salon was just named one of the top 200 salons In the country!

## SHANON GIANG

**FIKA BEAUTY, OWNER.** Kanata on, can

"At Fika Beauty, we love using Oligo Calura gloss! It's awesome to support a Canadian brand that's all about quality and innovation. The line's versatility lets our team get super creative we have fun creating unique formulas that our clients love but also can trust the beauty of As the Over 1

As the owner, I really appreciate the excellent education Oligo provides. It keeps us knowledgeable and always ahead of the trends for our guests!"

\* Diamond Oligo Pro Salon

## **TESTIMONIALS**

## JEN COLLOTON-EBERWEIN

CRIMSON HAIR STUDIO & CRIMSON EAST, OWNER.

PHILADELPHIA, PA & HADDONFIELD, NJ, USA

"I used shades eq for 25 years and over the years they have introduced so many new shades and unfortunately we ran out of room in our color area. My sales rep has been telling me how amazing gloss was so I tried some samples and was blown away by the shine!

I love the pure tones, it's a true colorist line!! The hair feels amazing and the longevity is superior!!! As a salon owner the price, quality, and education and support from Karen has made this transition the easiest of any color line switch of mine over the years!!"

## ASHLEY LANDRY

BUFFALO CO. SALON AND BARBER, OWNER.

"I chose Calura Gloss because it does what it's supposed to do, there's so much versatility in using it. I do a lot of brunettes and color corrections, so everything with those two services involves using the color wheel and with Calura Gloss, I don't have to worry about my colors and longevity. And it smells delicious!"

## JAMIE NELSON

EMBER BEAUTY AND BODY, OWNER.

BOULDER, CO, USA

"From the very first application, it was crystal clear that this was not just any color line... it was the embodiment of brilliance and vitality. The colors perform exactly as described, transforming every strand into a symphony of hues that excite and inspire."